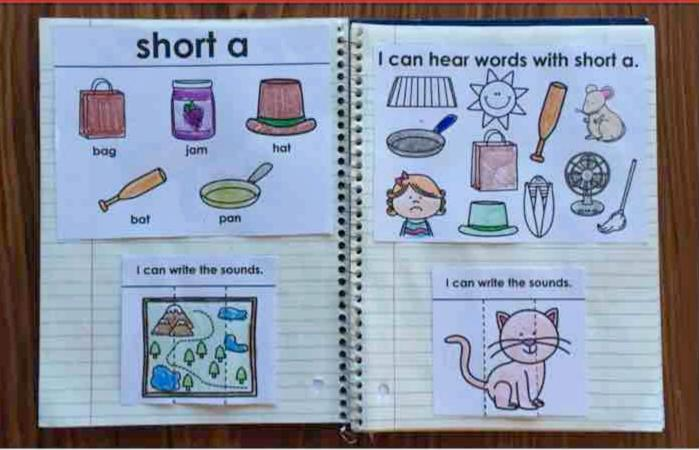
EASY CVC WORDS Interactive Notebooks



4 pages of interactive notebook activities for each of 5 short vowels!

SIMPLYkinder

SIMPLYkinder

I greatly appreciate your business! If you have any questions or concerns with this product, please reach out to me via email!

jennifer@simplykinder.com

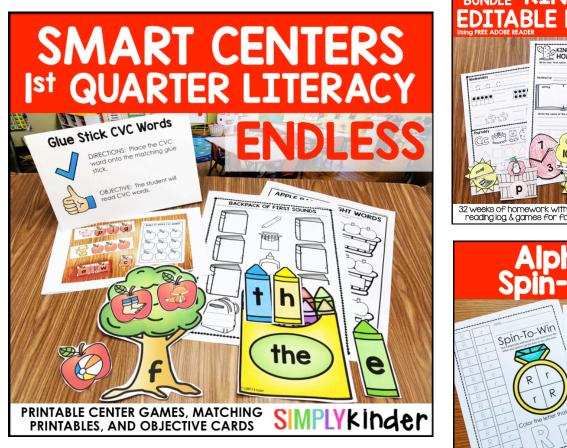


CLICK 2 JOIN OUR TEACHER FB GROUP

Join our e-mail list for free printables and kindergarten updates straight to your inbox.



CLICK ANYTHING ON THIS PAGE




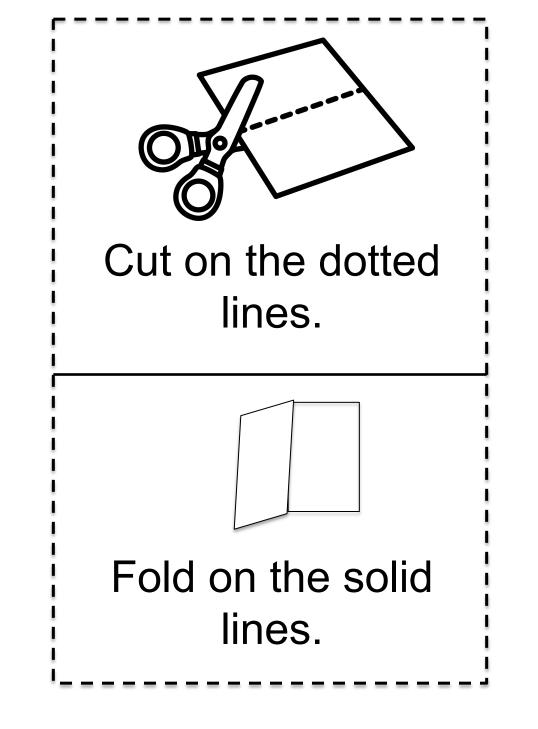




TABLE OF CONTENTS

short a 7 short e 14 short i 21 short o 28 short u 35



Glue sticks only and glue goes on the back of the top or side part to create a fold. Color the objects. Read the words. Lift the flap to add another word.

bag

bat

short a

iam

I can write the sounds.

pan

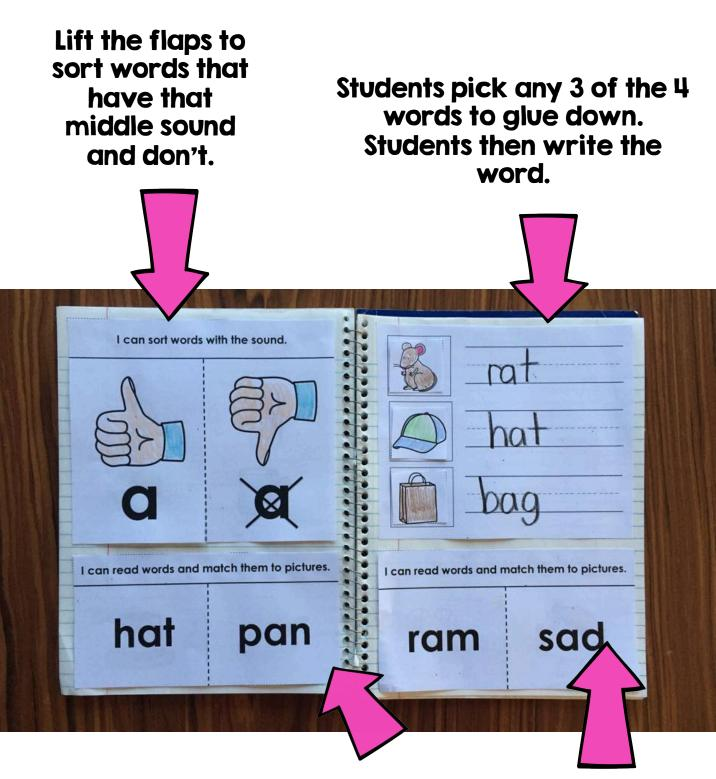
hat

Color only the words that have the sound in it.

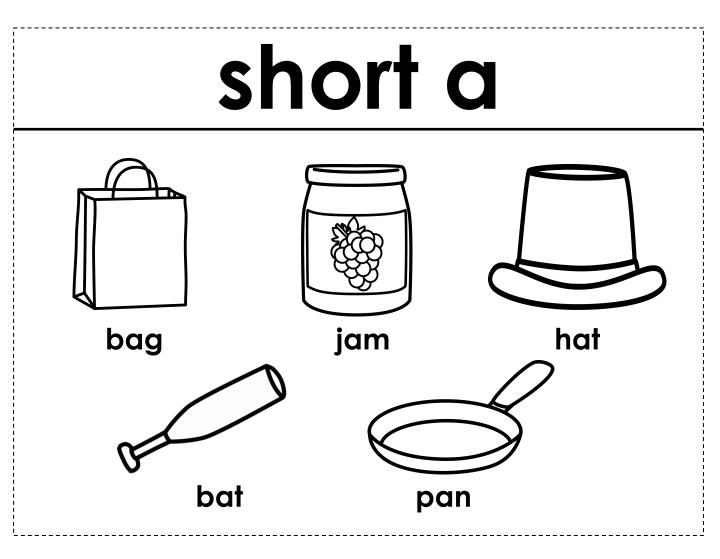
I can hear words with short a.

I can write the sounds.


Color the picture. Lift the flap to write the beginning, middle, and ending sound in the word.

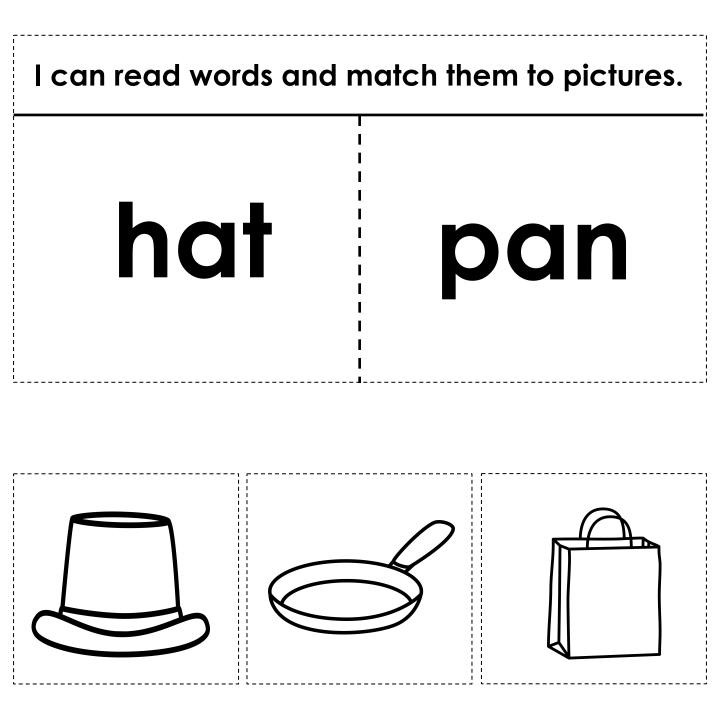



Read the word. Lift the flap and glue the correct picture below. Color in the pictures and read the words under them. Then lift the flap and add more short vowel words under the flap.




Say the picture out loud. Then lift the flap to write the first, middle, and last sound for the word underneath.









Sort the words by if they have the short vowel shown or if they don't.




Color or circle only the words that have the short vowel in it.




Pick 3 words and glue them down. Then write the word next to them.

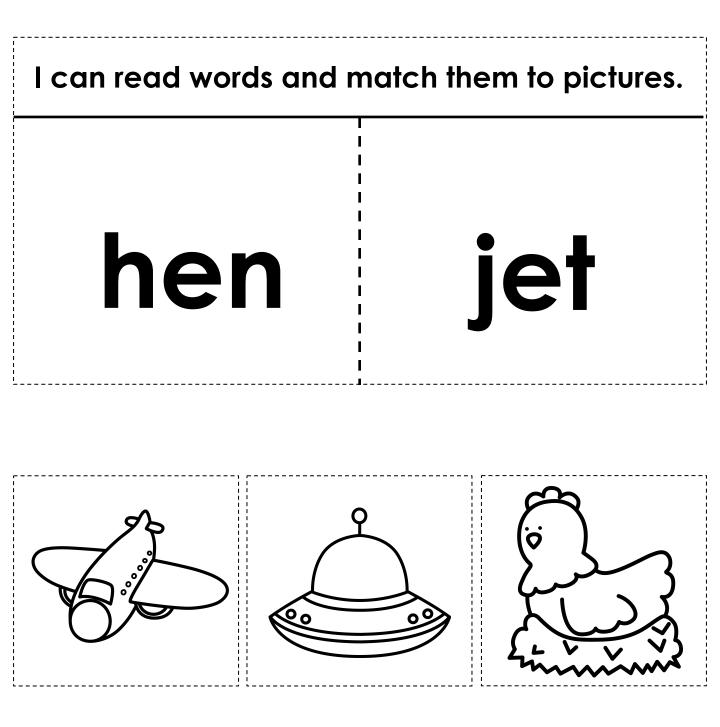


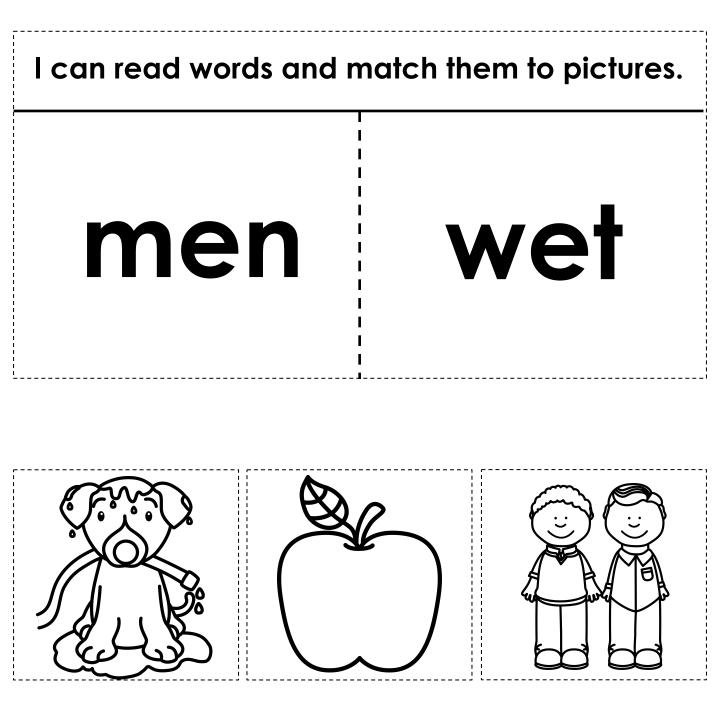
Color in the pictures and read the words under them. Then lift the flap and add more short vowel words under the flap.



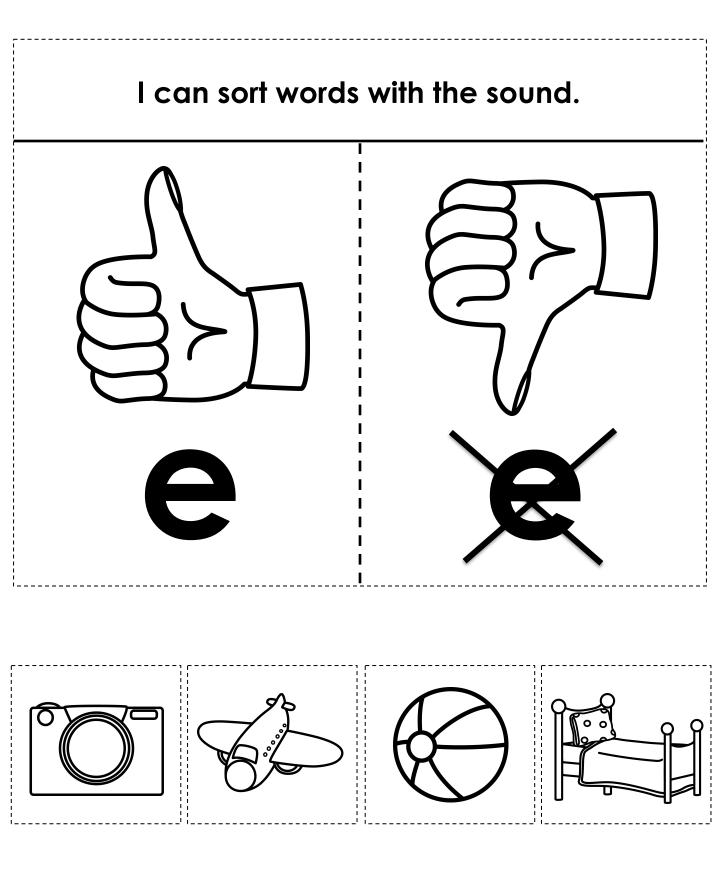
Say the picture out loud. Then lift the flap to write the first, middle, and last sound for the word underneath.









Sort the words by if they have the short vowel shown or if they don't.




Color or circle only the words that have the short vowel in it.



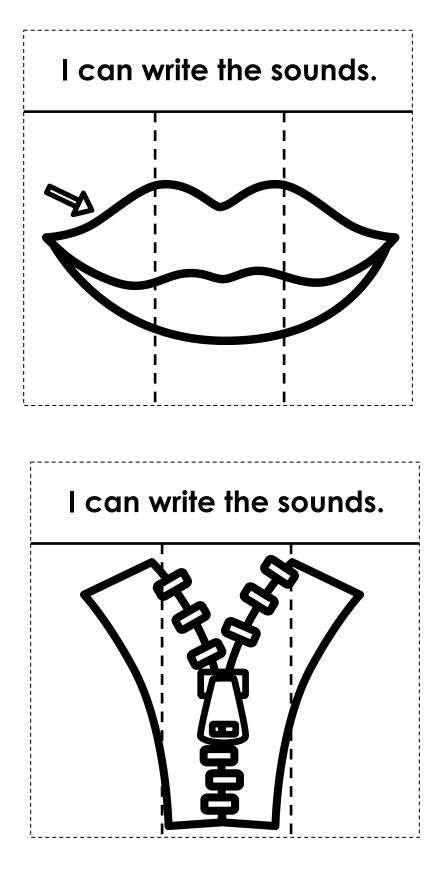
Pick 3 words and glue them down. Then write the word next to them.

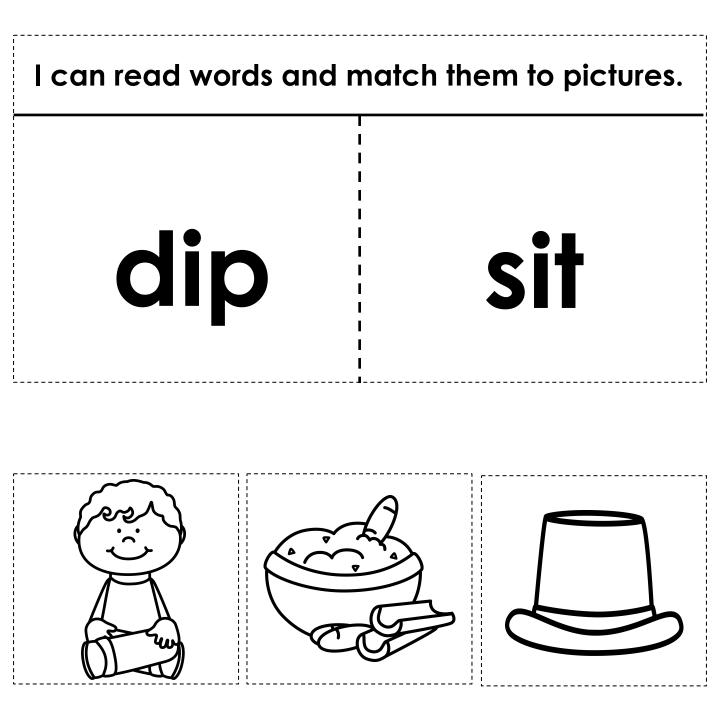


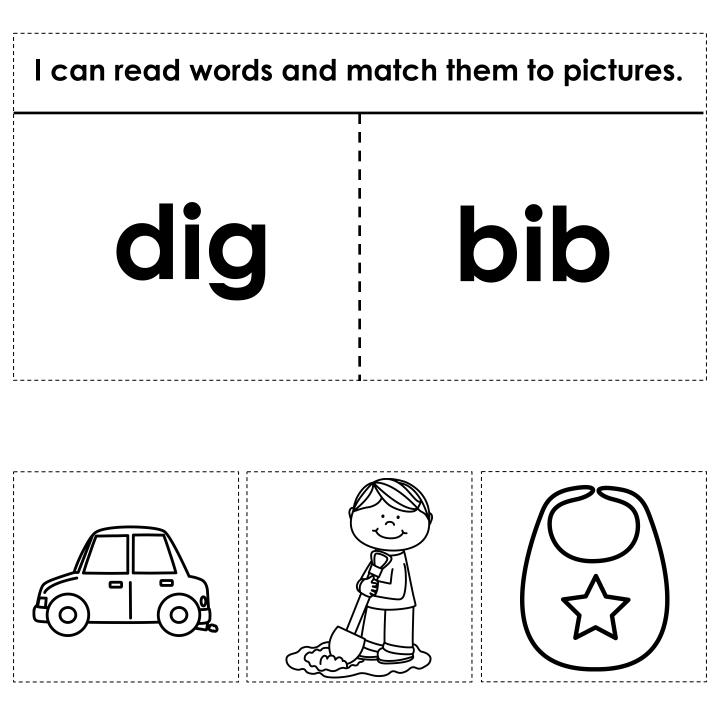
Color in the pictures and read the words under them. Then lift the flap and add more short vowel words under the flap.




Say the picture out loud. Then lift the flap to write the first, middle, and last sound for the word underneath.








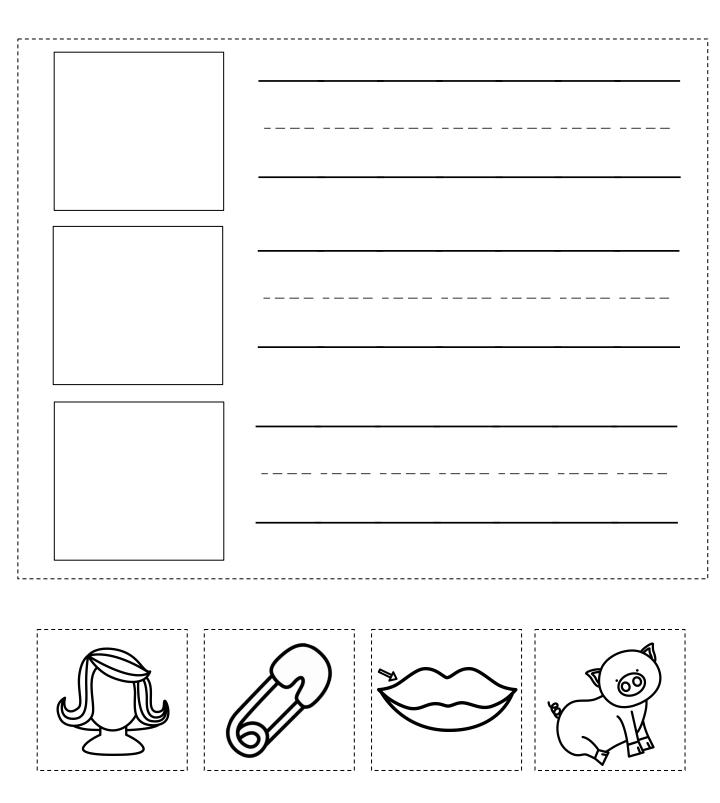
Sort the words by if they have the short vowel shown or if they don't.




Color or circle only the words that have the short vowel in it.




Pick 3 words and glue them down. Then write the word next to them.




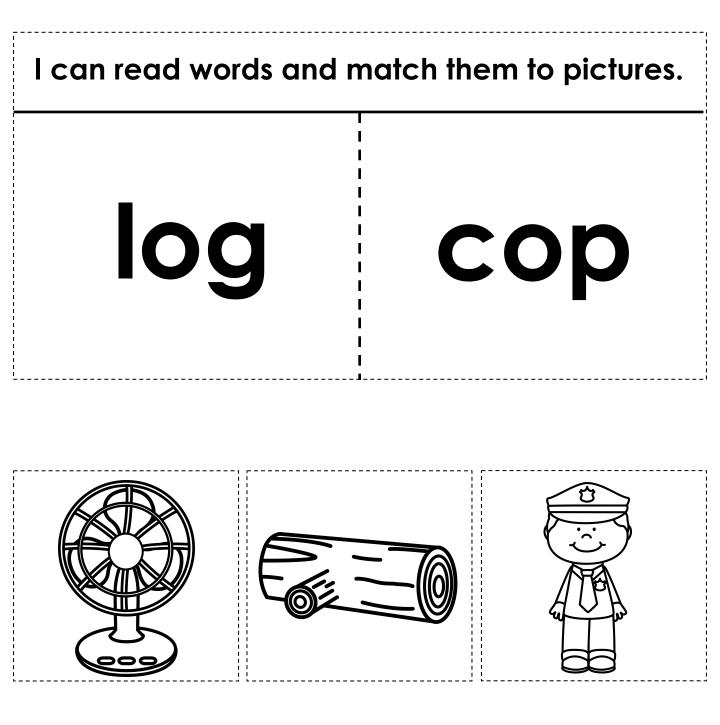
Color in the pictures and read the words under them. Then lift the flap and add more short vowel words under the flap.




Say the picture out loud. Then lift the flap to write the first, middle, and last sound for the word underneath.








Sort the words by if they have the short vowel shown or if they don't.




Color or circle only the words that have the short vowel in it.




Pick 3 words and glue them down. Then write the word next to them.

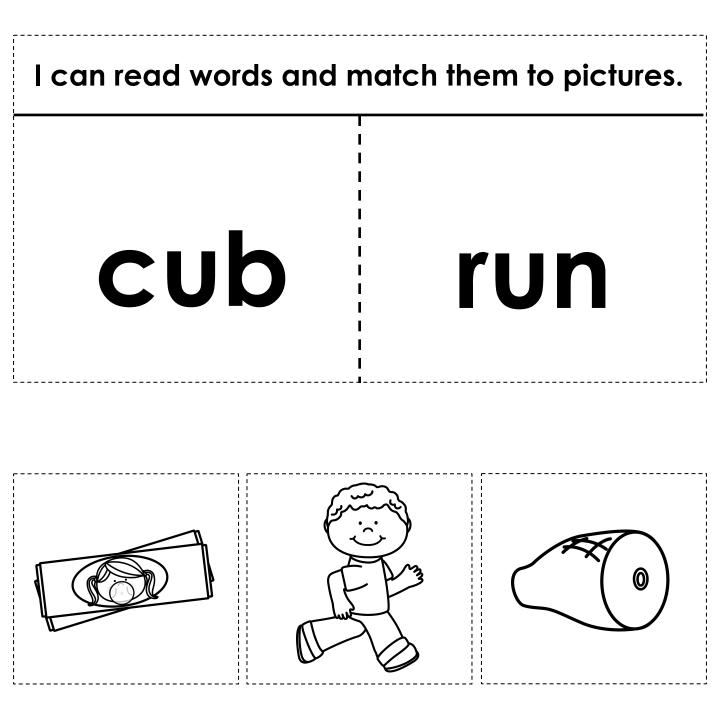



Color in the pictures and read the words under them. Then lift the flap and add more short vowel words under the flap.




Say the picture out loud. Then lift the flap to write the first, middle, and last sound for the word underneath.









Sort the words by if they have the short vowel shown or if they don't.



Color or circle only the words that have the short vowel in it.



Pick 3 words and glue them down. Then write the word next to them.



SIMPLY KINDER

Ihis product uses the following creative elements:



The original purchaser of this document is granted permission to copy for teaching purposes only. <u>If you are</u> <u>NOT the original purchaser</u>, please download the item from my store before making any copies. Redistributing, editing, selling, or posting this item or any part thereof on the Internet are strictly prohibited without first gaining permission from the author. Violations are subject to the penalties of the Digital Millennium Copyright Act.